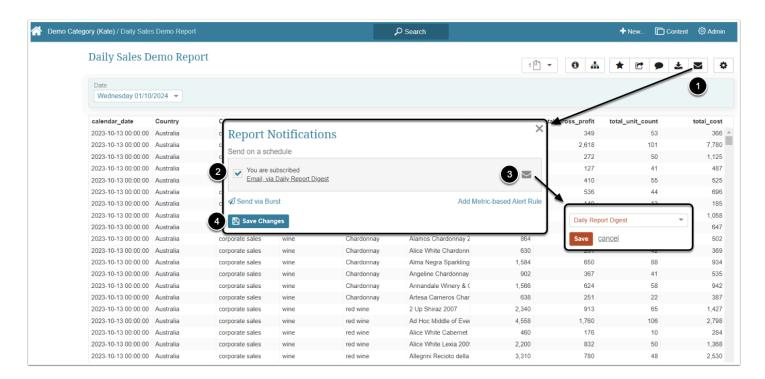
## **Report Notifications Overview**

Report Notification is a message that is sent to the User via Burst. It shows changes made to the Report to which the User is subscribed. This article describes how to subscribe for Report Notifications.

## 1. Subscribe to Notifications

In this case, the User can receive immediate/daily/weekly/monthly emails with Report is updated (new rows are added).

Open Report Viewer either from the Homepage or from the Report Editor

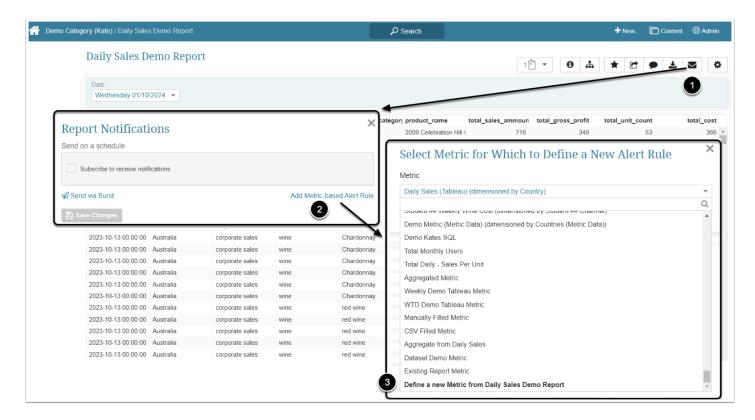


- 1. Click the envelope icon to open the Report Notification pop-up
- 2. Select the checkbox to receive notifications
- 3. Choose how often you would like to receive updates from the dropdown menu:
  - Immediate Report Digest: if this option is selected, a notification is going to be sent only
    in case there is going to be at least one new row in this Report.
  - Daily Report Digest
  - Weekly Report Digest
  - Monthly Report Digest
- 4. [Save Changes]

For more details about how to set the Report Digest check the <u>Report Digest Customization</u> article.

## 2. Add Metric-Based Alert Rule

Use this method to define the criteria of the anomalous or expected data the same way it is done for KPI Alerts. To create a KPI Alert rule with specific criteria, you should attach it to the Metric. This Metric should have the same data as your Report (preferably, the same Data Source and Collection Schedule), so that if new Values meet the criteria predefined in the KPI Alert Rule, the Alert that is going to fire will be applicable both for the Report and a Metric.

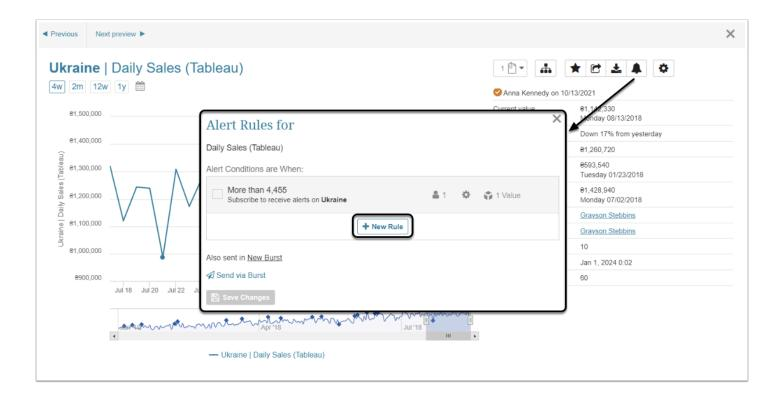


- 1. Click the envelope icon to open the Report Notification pop-up
- 2. Click Add Metric-based Alert Rule
- 3. Select one of the existing Metrics or choose the "Define a new Metric from Daily Sales Demo Report" option
  - If you have chosen the "Define a new Metric from Daily Sales Demo Report" option define the new Metric's name, measurement period and Category

For more details about creating a Metric, check Create a New Metric article.

## Create a KPI Alert for this Metric

After creating a Metric click [Preview] to open Metric Viewer.



For detailed process description refer to: [KPI Alert Rules] Wizard, types, criteria, user subscriptions.